





Technical Update on Gold

Presentation by Florian Grummes
November 12th, 2024



Disclaimer & Limitation of Liability

All published information represents the opinion and analysis of Mr Florian Grummes, based on data available to him, at the time of writing. Mr. Grummes's opinions are independent and his own and are not a recommendation or an offer to buy or sell securities.

As trading and investing in any financial markets may involve serious risk of loss, Mr. Grummes recommends that you consult with a qualified investment advisor, one licensed by appropriate regulatory agencies in your legal jurisdiction and do your own due diligence and research when making any kind of a transaction with financial ramifications.

Although a qualified and experienced stock market analyst, Florian Grummes is not a Registered Securities Advisor. Therefore Mr. Grummes's opinions on the market and stocks can only be construed as a solicitation to buy and sell securities when they are subject to the prior approval and endorsement of a Registered Securities Advisor operating in accordance with the appropriate regulations in your area of jurisdiction. Past results are not necessarily indicative of future results.

The passing on and reproduction of this presentation is only legal with a written permission of the author.











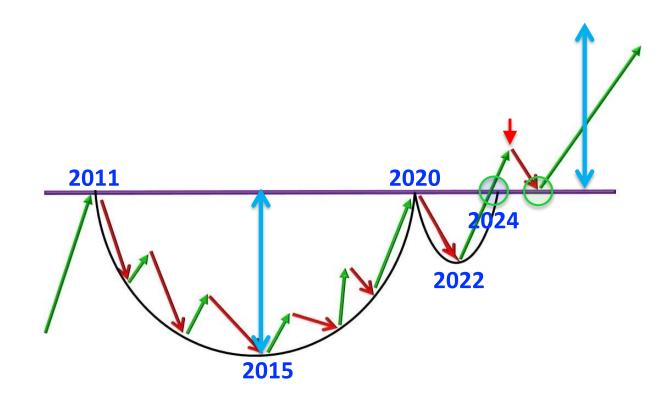
Approx US\$2,535







CUP AND HANDLE PATTERN







12:11













































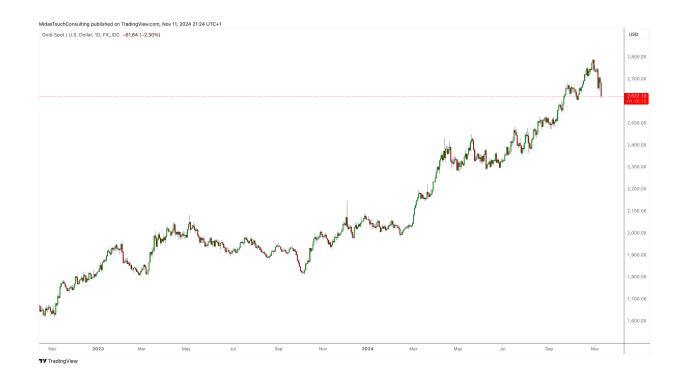












































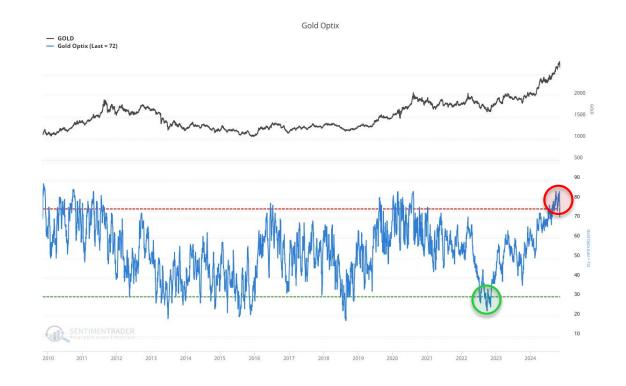








GOLD: SENTIMENT







GOLD: COT-REPORT







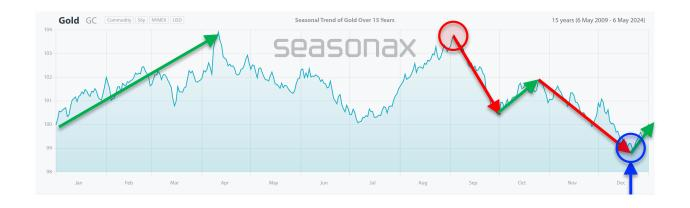
GOLD: SEASONALITY 56 YEARS







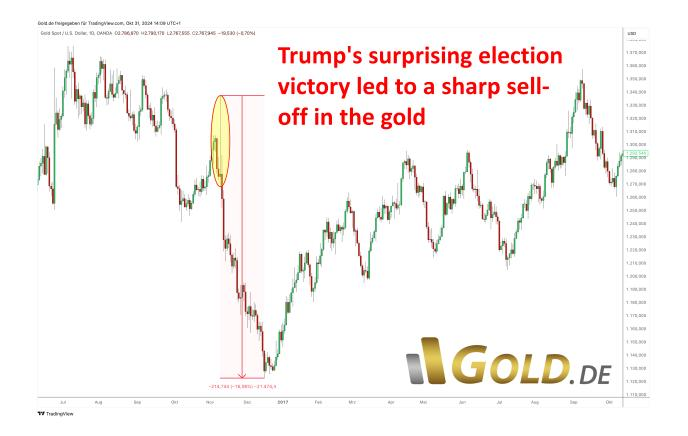
GOLD: SEASONALITY 15 YEARS



Last FOMC Meeting in 2024: December 17 - December 18, 2024



GOLD NOVEMBER 2016







12:11

SILVER: MONTHLY CHART

1st target: approx. USD 100









SILVER: WEEKLY CHART







SILVER: WEEKLY CHART































SILVER: DAILY CHART







SILVER: DAILY CHART































BITCOIN



BITCOIN

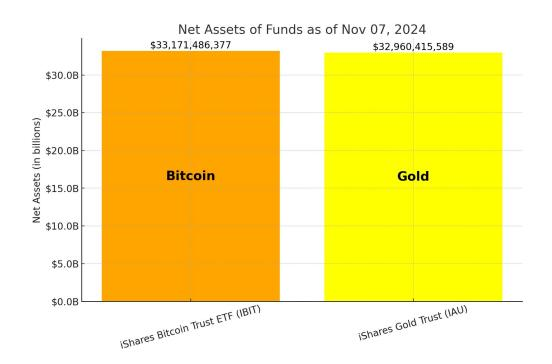
	Rank •	Nam	ne	*	Market Cap	Price \$	Today 🖣
	1	-	Gold GOLD		\$17.656 T	\$2,629	-2.43%
	2		NVIDIA NVDA		\$3.563 T	\$145.26	-1.61%
	3	É	Apple AAPL		\$3.389 T	\$224.23	-1.20%
	4		Microsoft MSFT		\$3.107 T	\$418.01	-1.07%
	5	G	Alphabet (Google)		\$2.217 T	\$181.97	1.17%
	6	a	Amazon AMZN		\$2.174 T	\$206.84	-0.64%
	7	*	Saudi Aramco 2222.SR		\$1.807 T	\$7.47	0.00%
	8	B	Bitcoin BTC		\$1.736 T	\$87,965	10.83%
	9		Silver SILVER		\$1.735 T	\$30.82	-1.98%





12:11

BITCOIN







BITCOIN: WEEKLY CHART

2nd target: approx. USD 130,000











































STACKS (STXUSD)







STACKS (STXUSD)









https://t.me/MidasTouchConsulting

MIDAS TOUCH

CONSULTING

www.midastouch-consulting.com

GOLD DAILY CALL











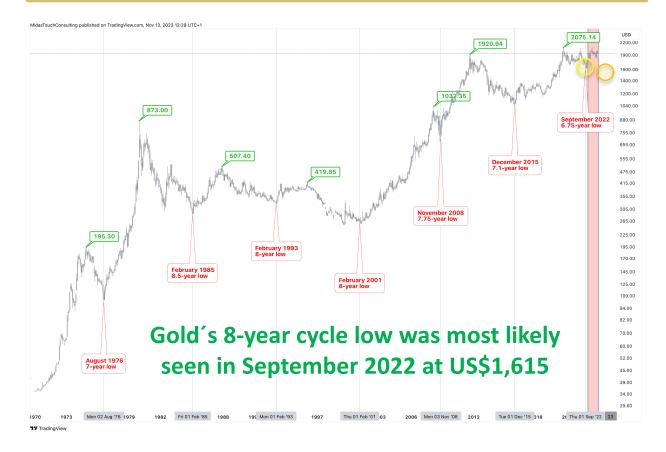
Thank you very much

Florian Grummes

www.midastouch-consulting.com



GOLD: 8-YEAR CYCLE







GOLD FUTURE: OPEN GAP







GOLD FUTURE: OPEN GAP









- Weekly gold chartbook
- Weekly silver chartbook
- Weekly crypto chartbook
- Every 2 weeks on <u>www.gold.de</u> (German only)
- Every 2 weeks on <u>www.celticgold.eu</u>
- Telegram Channel Mastermind Group
- Consulting for mining companies
- Media coverage & promotion
- Cryptocurrency consulting & trading

MDASTQUEH

CONSULTING

www.midastouch-consulting.com