



The LARGEST developing GOLD PROJECT in BRAZIL



CORPORATE PRESENTATION

Precious Metals Summit — September, 2011

Forward Looking Information

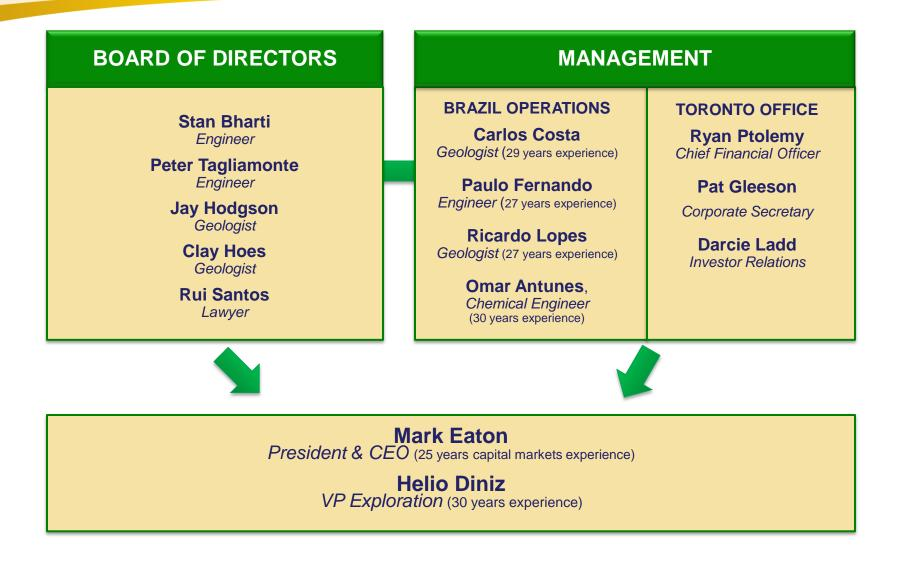


Certain statements in this presentation may constitute "forward looking information" which involve known and unknown risks, uncertainties and other factors which may cause actual results, performance or achievements in the Company to be materially different from any future results, performance or achievements expressed or implied by such forward looking statements. When used in this presentation, such statements may be identified by such words as "may," "will," "expect," "anticipate," "project," "believe," "plan" and other similar terminology. The risks and uncertainties are detailed from time to time in reports filed by the Company with the securities regulatory authorities and on SEDAR to which viewers of this presentation are referred for additional information concerning the Company, its prospects and the risks and uncertainties relating to the Company and its prospects. Although the company has attempted to identify important factors which may affect its results, performance or achievements which cause actual results, performance and achievements of the Company to be materially different from those contained in forward looking statements. Given these risks and uncertainties, investors should not place undue reliance on forward looking statements as a prediction of actual results. There should not be an expectation that forward looking information will, in all circumstances, be updated, supplemented or revised, whether as a result of new information, changing circumstances, future events or otherwise, except in accordance with applicable securities laws.

A qualified person under NI43-101 of the CSA has reviewed and approved the scientific and technical information herein.

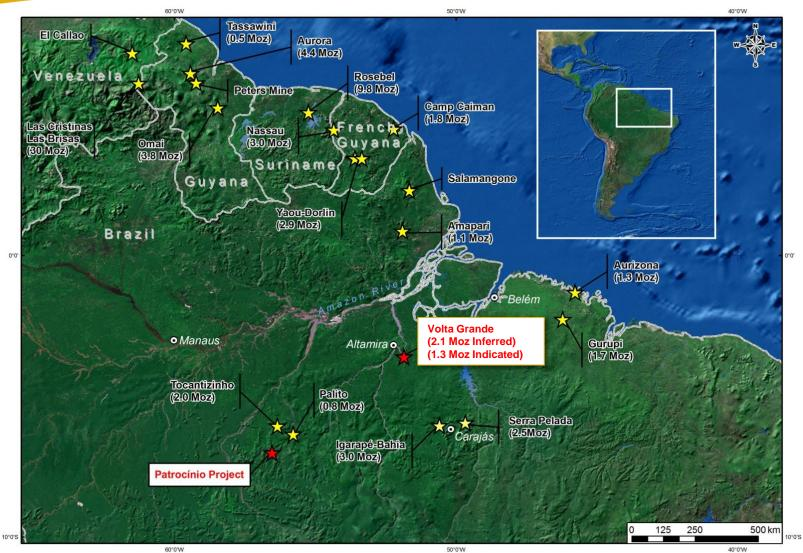
Experienced Board & Management





Key Projects





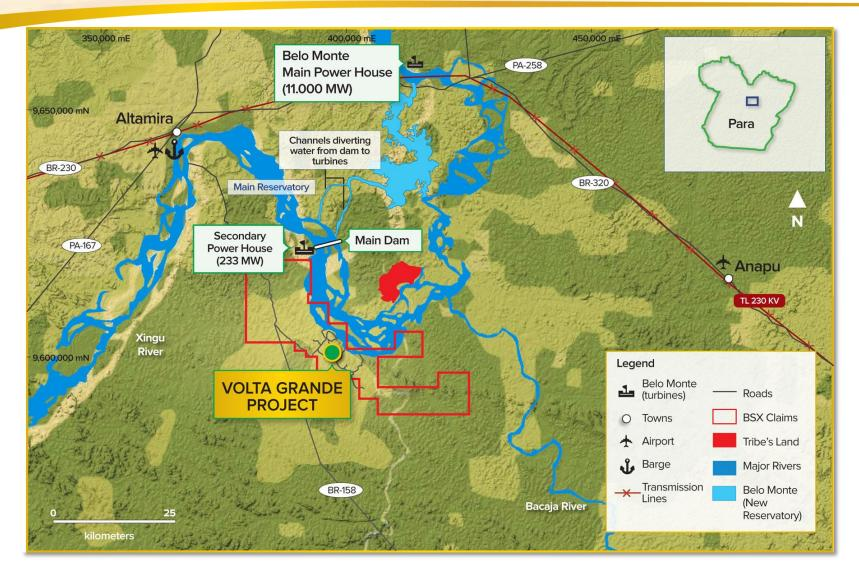
TSX-V: BSX

50°0'W

40°0'W

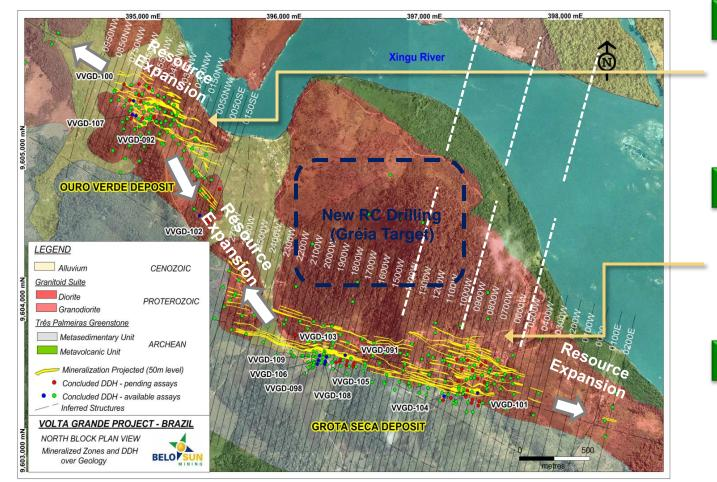
Volta Grande Infrastructure





Volta Grande North Block





Ouro Verde

Indicated: 18.7 Mt (881k oz) @ 1.46 g/t Au Inferred: 12.5 Mt (500k oz) @ 1.24 g/t Au

Grota Seca

Indicated: 10.4 Mt (426k oz) @ 1.27 g/t Au Inferred: 41.1 Mt (1.6M oz) @ 1.24 g/t Au

Volta Grande Total

Indicated:

29.2 Mt (1.3M oz) @ 1.39 g/t Au

Inferred: 53.6 Mt (2.1M oz) @ 1.24 g/t Au

Volta Grande Topography



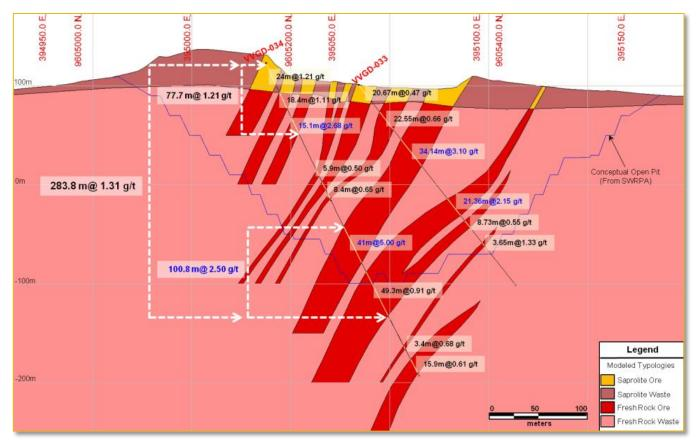


Volta Grande Vertical Cross Section



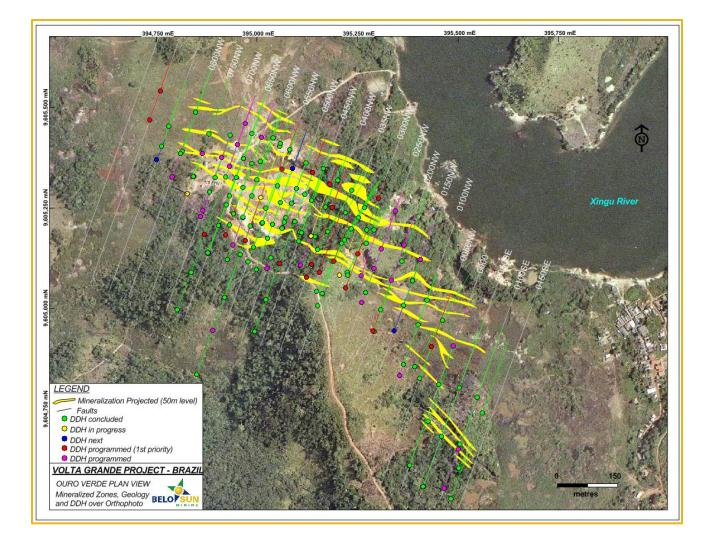
Volta Grande Gold Project

Ouro Verde Deposit – Cross Section 525NW



Ouro Verde Deposit

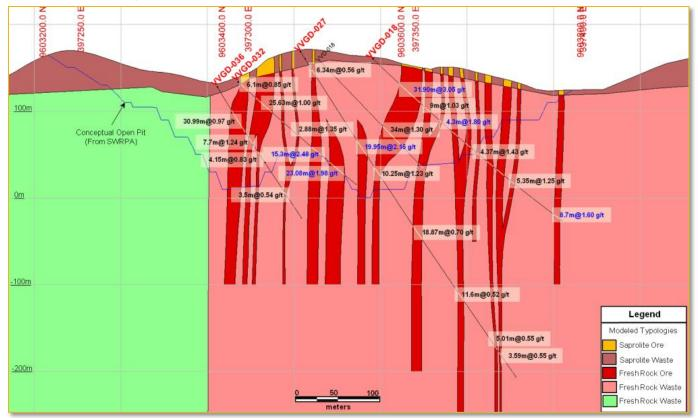




Volta Grande Vertical Cross Sections



Grota Seca Deposit - Cross Section 850W

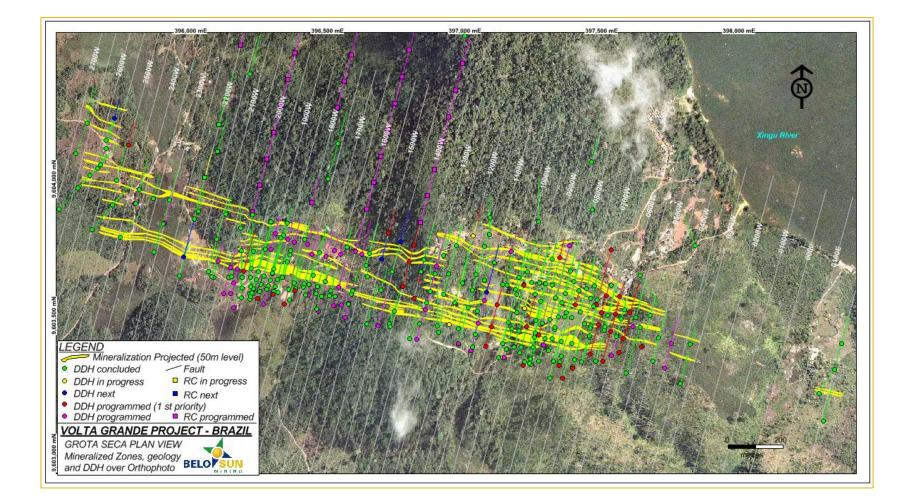


BELO

MINING

Grota Seca Deposit

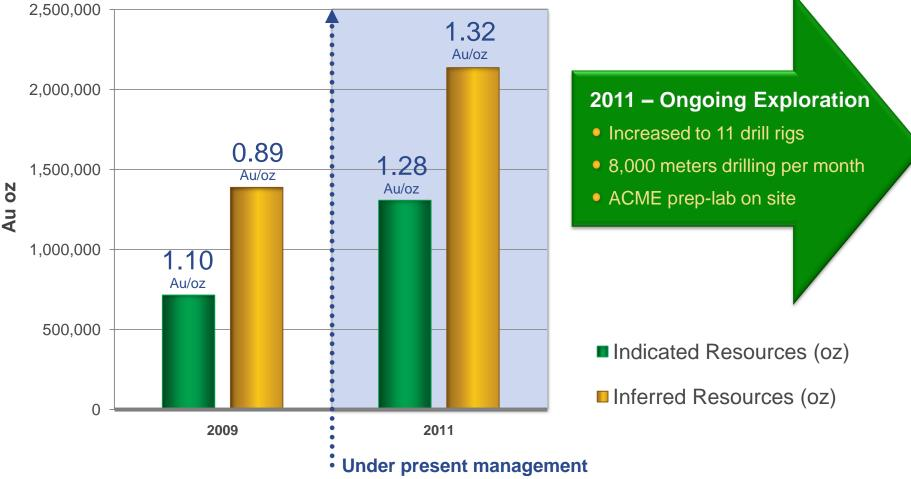




2009 – 2011 Resource Expansion



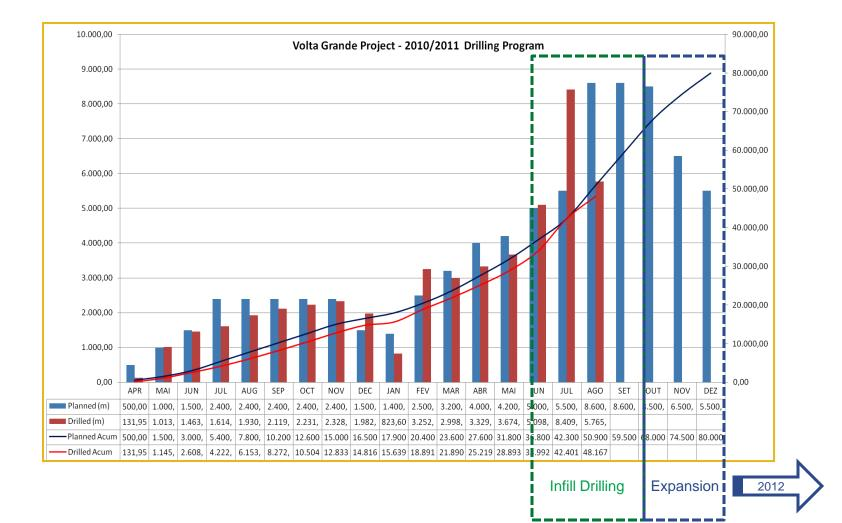
Resource Expansion 2009 – 2011



TSX-V: BSX

Volta Grande Drilling Program 2010-2011





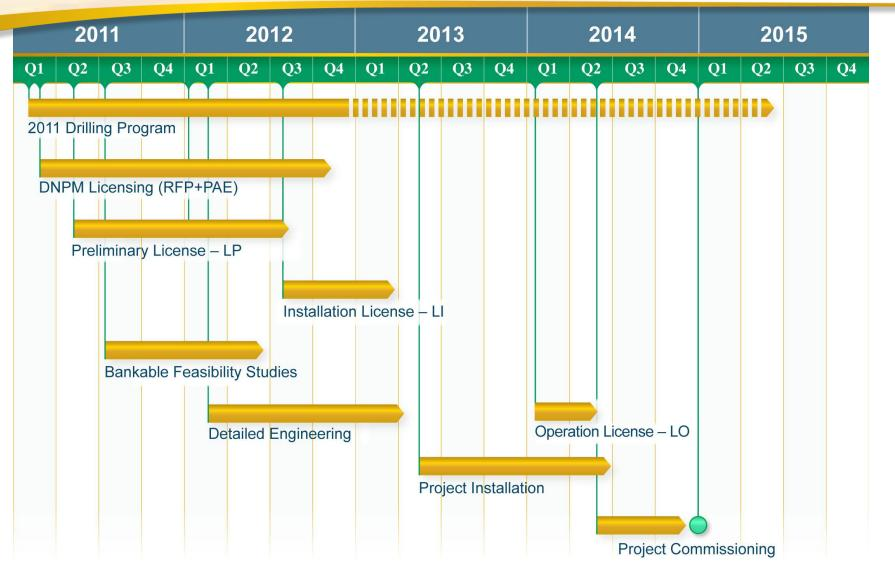
Project Overview



- 25,000 m diamond drilling Geosol (six drill rigs)
- 25,000 samples to be assayed ACME
- Heterogeneity and preparation protocol optimization D. F. Bongarcon
- Resource 3D modeling (0.3 g/t Au envelop) NCL
- Mining engineering studies NCL
- Leaching test TESTWORK
- Environmental studies (EIA/RIMA) Brandt
- Geotechnical, hydrologic and hydrogeologic studies VOGBR
- Regional geological air photo/image interpretation
- Local geological mapping
- Ground geophysics (30 line/km)

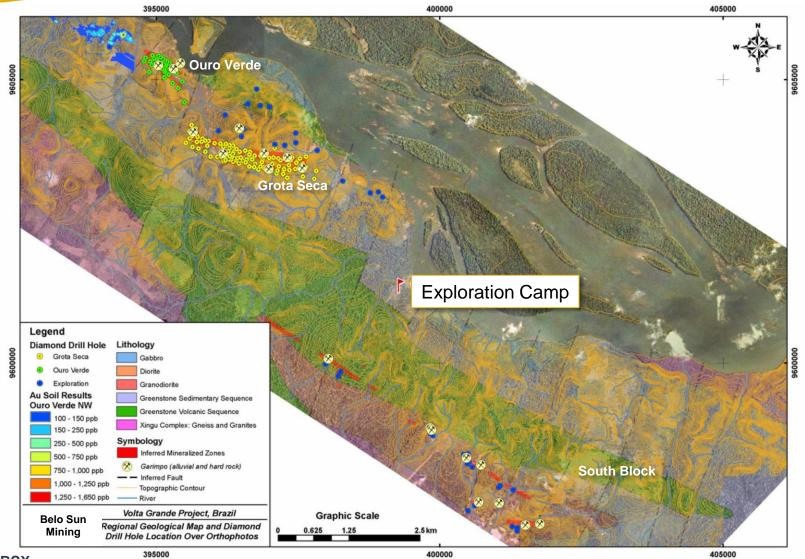
Project Timeline





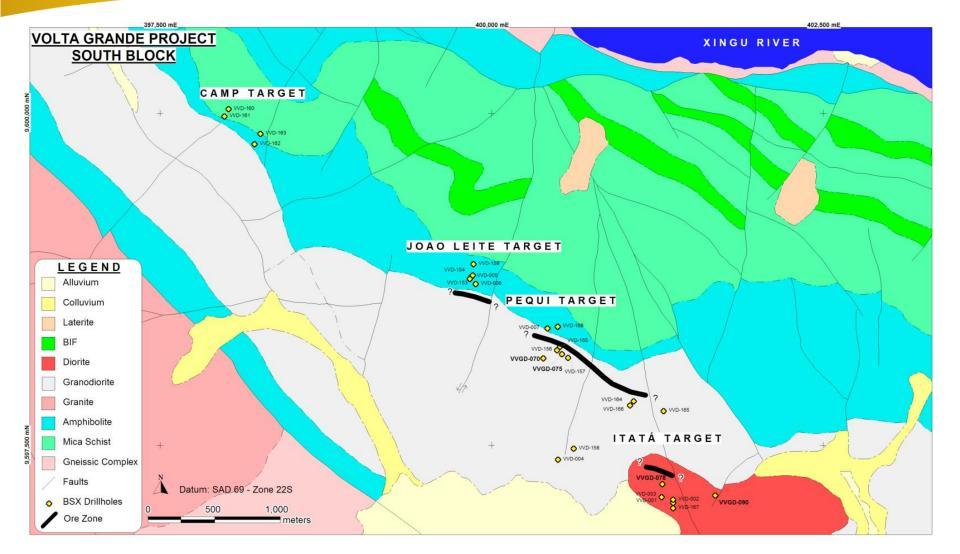
Historical Exploration





Volta Grande South Block Targets

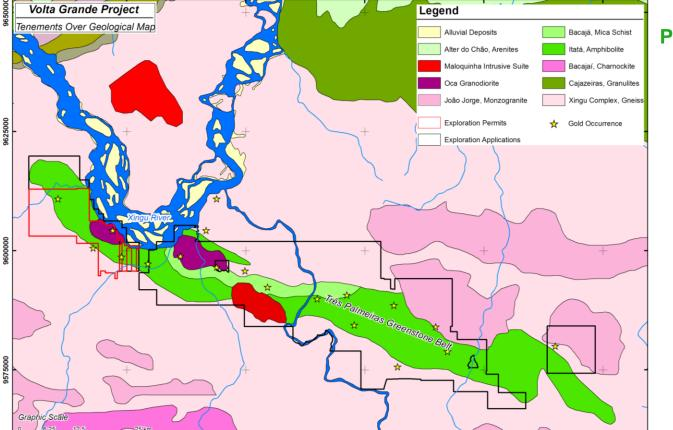




Volta Grande Regional Geography

425000

400000



450000

475000

500000

Property and Claims Status

 Belo Sun claims cover 100km greenstone including 16 known Au occurrences



Volta Grande PEA Scott Wilson RPA Report, September 2009

Sept 2009 Preliminary Economic Assessment

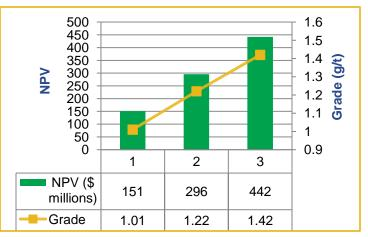
- 20,000 tpd operation producing 200,000 ounces/year
- 22% IRR and NPV of \$151 million (at \$900/oz Au)
- Average \$485/oz Au cash costs
- Capex of \$295 million with ~ \$100 million included for new mining equipment and contingencies
- Nominal waste to ore strip ratio of 3.2:1
- Resource calculated to 150 metres and pits mined to

only 150 metres

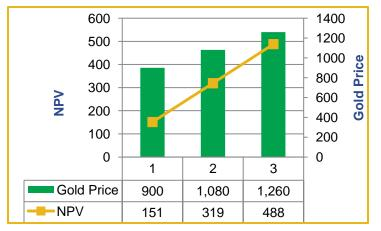
- Metallurgical samples have been analyzed at Lakefield Labs (Ontario), 92 – 95% recovery with 45% gravity recoverable
- Average grade approximately 1 gram

•The PEA is preliminary in nature, and includes inferred resources that are too speculative geologically to have economic considerations applied to them. There is no certainty that the PEA will be realized.

NPV Sensitivity to Grade – Gold Price \$900



NPV Sensitivity to Gold Price – Grade at 1.01

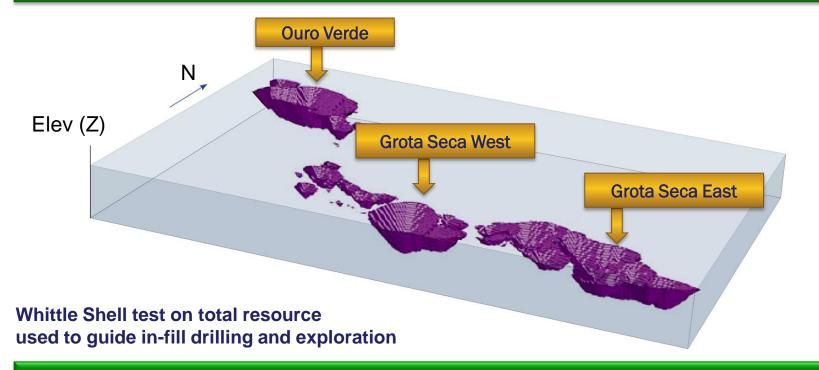




TSX-V: **BSX**

Volta Grande Resource 3D Pit Shell

3D PERSPECTIVE VIEW



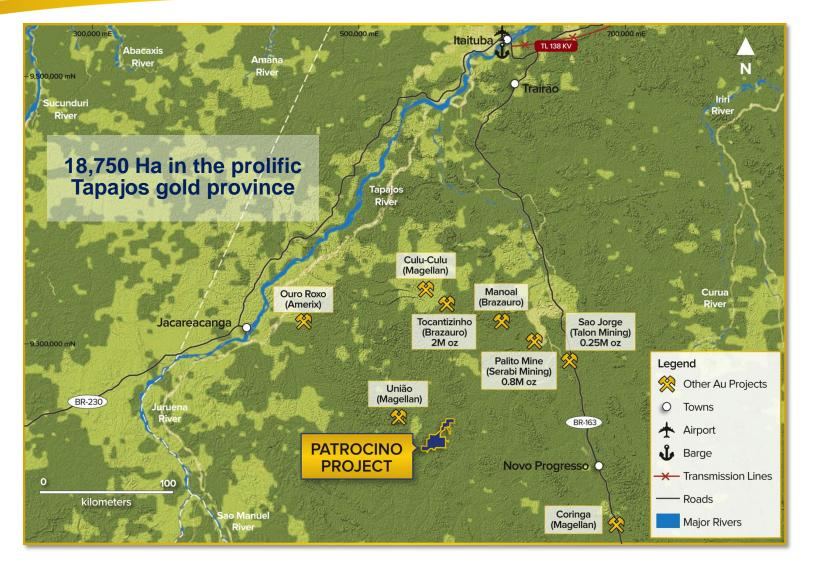
SECTION LOOKING NORTH






Patrocinio Location Map





Patrocinio Tapajos District

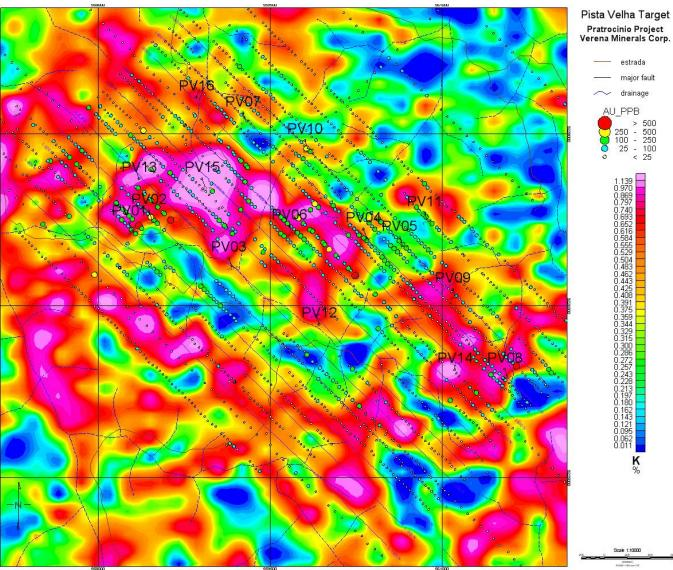




- More than one million ounces of historical gold production at Patrocinio
- 3.0 km by 1.5 km soil geochemical anomaly defined
- Grab samples have returned gold values up to 37 g/t in granite and up to 67 g/t in veins
- IP geophysical survey completed
- 1,500 meter drill program completed
 - One hole returned 23.35m of 1.35 g/t Au
- Next phase of drilling planned

Patrocinio





TSX-V: BSX

Patrocinio Project Garimpeiro Mining





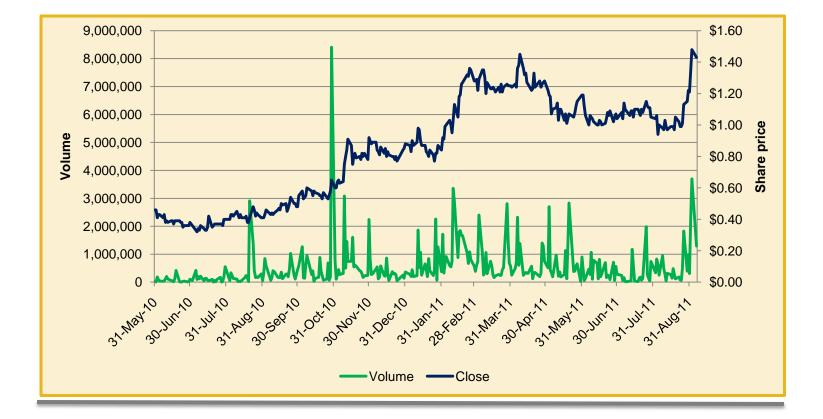
Capital Structure



Shares Outstanding	No.	197 million
Fully Diluted	No.	236 million
Share Price (Sept 7, 2011)	C\$	\$1.43
Market Capitalization	C\$	\$282 million
52 Week High & Low	C\$	\$1.54 - \$0.42
Average Daily Volume (3 month average)	No.	1,000,000
Cash & Cash Equivalents (as at June 30 th , 2011)	C\$	\$53 million


Trading History Past Year





Volta Grande Site Photos







For more information, please contact:

phone: 416.309.2137 www.belosun.com



Belo Sun Community Initiatives





clean up day. Join forces with Belo Sun and make a better future for everybody."

Belo Sun Community Initiatives







From Scott Wilson RPA Technical NI 43-101 Report, September 2009:

- The area of the Volta Grande property is underlain by Late Precambrian metavolcanic and metasedimentary rocks, which are intruded by dioritic and granodioritic plutons. The bulk of these rocks are also affected by a sequence of hydrothermal alteration events
- The mineralization is in several steeply south dipping zones within the host diorite
- Two major types of gold mineralization are recognized: primary gold in intrusive rocks (altered diorite in the North Block and altered granodiorite in the South Block), and secondary gold in saprolitic rocks. Gold mineralization in intrusive rocks is associated with:
 - Intense silicification with fine-grained sulphide (predominantly arsenopyrite) within strongly sheared diorite, such as at the Grota Sêca area
 - Weak to moderate silicification in diorite with minor sulphides (mainly pyrite), such as
 - at the Ouro Verde area
- Intense silicification overprinted by sulphide alteration (pyrite) and potassium
 alteration (sericitization), such as at the João Leite occurrence of the South Block

Volta Grande PEA Sensitivity Analysis



Table 1-2 Sensitivity Analysis Verena Minerals Corporation - Volta Grande Project

PARAMETER VARIABLES	UNITS	-40(5)%	-20(2.5)%	BASE	+20(2.5)%	+40(5) %
Au Grade	g/t	0.61	0.81	1.01	1.22	1.42
Operating	\$/t	8.04	10.72	13.40	16.08	18.76
Capital	\$ Millions	177	236	295	354	413
Au Recovery	Absolute % (change in brackets)	85.0	87.5	90.0	82.5	95.0
Au Price	US\$/oz	540	720	900	1,080	1.26
Power Cost	US\$/kWh	0.040	0.055	0.07	0.085	0.100
NPV at 7.5% Discounting						
Au Grade	\$ Millions	-141	5	151	296	442
Operating	\$ Millions	331	241	151	61	-29
Capital	\$ Millions	247	199	151	103	54
Au Recovery	\$ Millions	104	127	151	174	197
Au Price	\$ Millions	-187	-18	151	319	488
Power Cost	\$ Millions	162	157	151	145	139

Verena Minerals Corp. – Volta Grande Project

TSX-V: BSX Technical Report NI 43-101 – September 23, 2009



VOLTA GRANDE PROJECT RESOURCES ESTIMATE					
	UNITS	INDICATED	INFERRED	TOTAL	
Ouro Verde Deposit	Tonnes	11,640,000	11,760,000	23,400,000	
(September 2009)	Ounces @ 0.5 g/t cut-off	455,000	398,000	853,000	
	Grade (g/t Au)	1.22	1.05	1.13	
Grota Seca Deposit	Tonnes	8,450,000	33,450,000	41,900,000	
(September 2009)	Ounces @ 0.5 g/t cut-off	260,000	990,000	1,250,000	
	Grade (g/t Au)	0.96	0.92	0.93	
	Tonnes	20,090,000	45,210,000	65,300,000	
TOTAL VG (SEPTEMBER 2009)	Ounces @ 0.5 g/t cut-off	715,000	1,388,000	2,103,000	
	Grade (g/t Au)	1.11	0.95	1.00	
Ouro Verde Deposit	Tonnes	18,782,000	12,509,000	31,291,000	
(April 2011)	Ounces @ 0.5 g/t cut-off	881,251	500,486	1,381,737	
	Grade (g/t Au)	1.46	1.24	1.37	
Grota Seca Deposit	Tonnes	10,440,000	41,130,000	51,570,000	
(January 2011)	Ounces @ 0.5 g/t cut-off	426,175	1,635,706	2,061,881	
	Grade (g/t Au)	1.27	1.24	1.25	
	Tonnes	29,222,000	53,639,000	82,861,000	
TOTAL VG (APRIL 2011)	Ounces @ 0.5 g/t cut-off	1,307,426	2,136,192	3,443,618	
	Grade (g/t Au)	1.39	1.24	1.29	
	onnes Ounces Grade 27% 64% 29%				

TSX-V: **BSX** *Please see appendix slide 31 for full information regarding resource estimates.

2011 Resource Update

Indicated Mineral Resources category to an estimated **1,307,000** 0unces of gold in 29.2

ounces of gold in 29.2million tonnes grading1.39 g/t Au

23% increase in the

 5% increase in
 Inferred Mineral Resources to an estimated 2,136,000
 ounces of gold in 53.6 million tonnes grading
 1.24 g/t Au

VOLTA GRANDE PROJECT RESOURCES

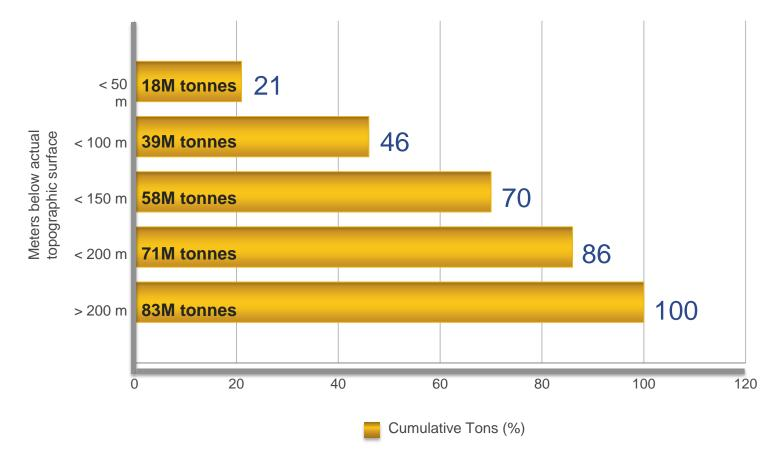
	UNITS	INDICATE D	INFERRED
Ouro Verde Deposit	Tonnes	18,782,000	12,509,000
	Ounces	881,000	500,000
	Average Grade (g/t Au)	1.46	1.24
Grota Seca Deposit	Tonnes	10,440,000	41,130,000
	Ounces	426,000	1,640,000
	Average Grade (g/t Au)	1.27	1.24
Total Volta Grande	Tonnes	29,222,000	53,639,000
	Ounces	1,307,000	2,136,000
	Grade (g/t Au)	1.39	1.24



Appendix Resource Depth



 Approximately 86% (71 million tonnes) of the resource occurs within 200 meters from surface



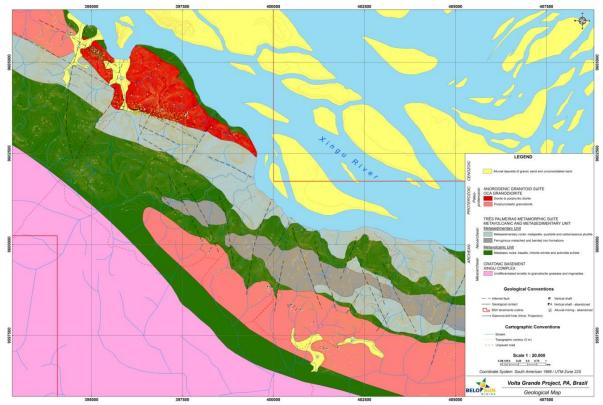
Appendix Local Geology



Gold mineralization is associated with a major shear zone and is hosted in intense hydrothermally altered rocks with close association with disseminated sulphides (py/apy):


- Intense silicification with finegrained sulphide (mainly apy) within strongly sheared diorite – Grota Seca
- Weak to moderate silicification in diorite with minor sulphides (mainly py) – Ouro Verde
- Intense silicification overprinted by sulphide alteration (py) and potassium alteration (sericitization)

South Block



Appendix Rainbow Project – Alexandrite







- Proven reserve of 346kg of alexandrites
 @ US\$40/gram
- Potential resource of 26,563kg of alexandrites